



#### ◆ Feature

- ⋄ 90A switching capability
- ♦ Low consumption, pulse driven operation
- ♦ Strong resistance ability to shock and vibration, high reliability
- Dielectric strength 4kv(coil to contacts)
- ♦ Long service life
- ♦ RoHS compliant
- ♦ Dimensions: 38.0mm × 30.0mm × 16.5mm

## Contact Capacity

Туре	WJ31P
Rated load	90A 250VAC
Max.switching current	90A
Max.switching voltage	250VAC
Max.switching power	22,500VA

## General Specification

Contact material	Silver alloy					
Contact resistance	1mΩ Max.					
Operate time	20ms. Max.					
Release time	20ms. Max.					
Insulation resistance(initial)	1,000MΩ Min. (DC500V)					
Dielectric strength	Contact - contact: AC3, 000V; 50/60Hz 1min					
	Contact - coil: AC4, 000V; 50/60Hz 1min					
Creepage and dearance distance (coil contact)	8mm					
Vibration resistance	10~55Hz, 1.5mm DA					
Shock resistance	Durability	100G min				
	Malfunction	10G min				
Expected life	Mechanical life(1800 cycles/Hour)	100,000 cycles				
	Electrical life(120 cycles/Hour)	10,000 cycles				
Ambient temperature	-40°C~+85°C					
Humidity	5°C~+85%RH					

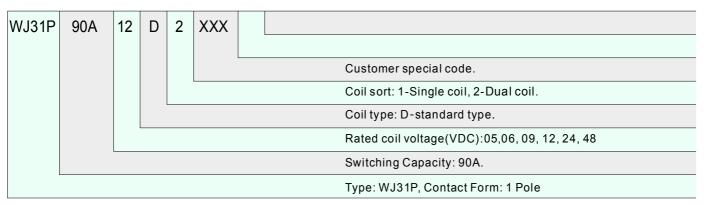
## ◆ Coil Data(at 20°C)

standard type

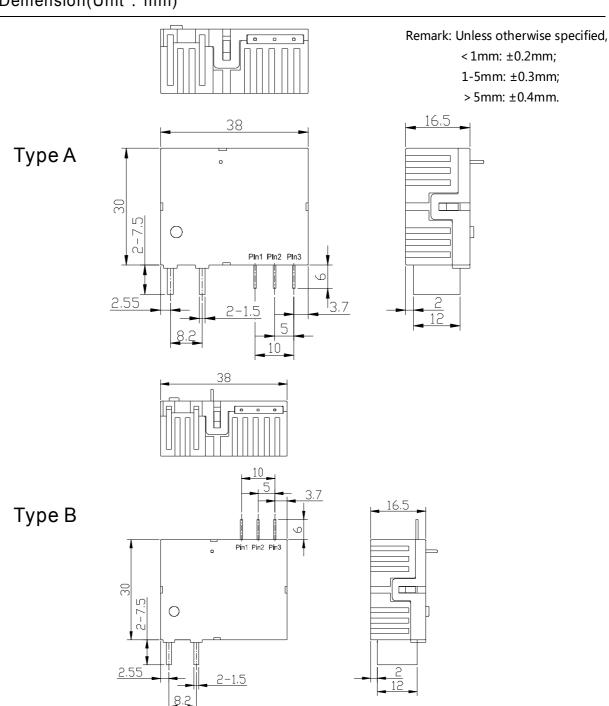
Nominal Voltage (VDC)	Coil Resistance ±10% (Ω)		% (Ω)	Min.Set/Reset Voltage(Max)	Pulse Duration	Coil Power
	Single coil	Dua	l coil	(VDC)	(ms)	
5	16.6	8.3	8.3	70% nominal voltage		
6	24	12	12			
9	54	27	27		100min	Single/Dual
12	96	48	48		10011	1.5W/3.0W
24	384	192	192			
48	1536	768	768			

#### WJ31P Series Magnetic Latching Relay

## Ordering Information



## Outline Demension(Unit: mm)

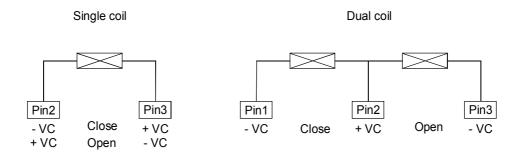


# Typical Application

⋄ remote control 
⋄ Combination switch

♦ Electrical power

#### Wiring Diagram



#### Precautions:

- 1. The original position of latching relay is "closed" when shipping. It is possible that during transit or installation, the relay may change its state to be "open" position, it is recommended to set the relay in to state needed via apply voltage to the coil.
- 2. In order to let relay operate normally, the voltage which apply to the coil should reach to the rated voltage, the pulse width should be 50ms to 100ms; Do not energize both coil at the same time on Dual coil or energize the coil for longer than 1 minute.
- 3. Relay without copper wire, the terminal can not be soldered, bend, and rigid fasten both two terminals;
- 4. Keep away from corrosive gas and other condition which may damage the relay.